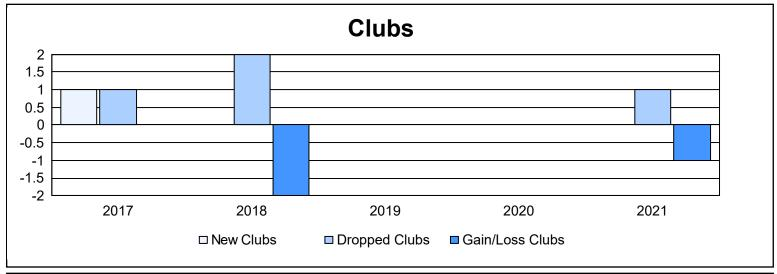
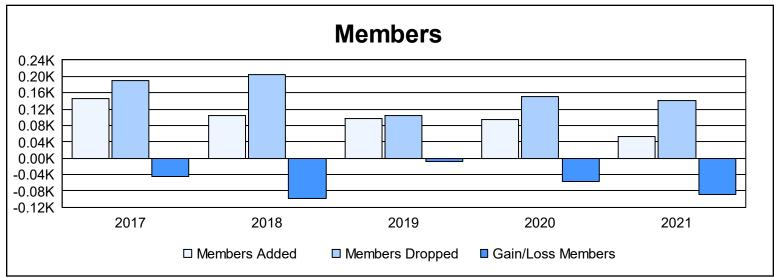
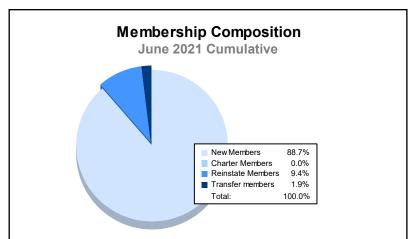
District 22 C

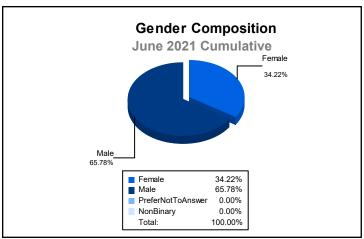
As of June 2021 Cumulative

Year	New Clubs	Dropped Clubs	Gain/ Loss Clubs	New Members	Charter Members	Reinstate Members	Transfer Members	Total Member Added	Total Members Dropped	Gain/ Loss Members
2016-2017	1	1	0	108	23	8	7	146	190	-44
2017-2018	0	2	-2	99	1	1	4	105	204	-99
2018-2019	0	0	0	84	0	8	5	97	104	-7
2019-2020	0	0	0	81	2	3	9	95	151	-56
2020-2021	0	1	-1	47	0	5	1	53	142	-89
Average	0	1	-1	84	5	5	5	99	158	-59









MBR0065 Page 2 of 2 6/7/2022 2:06:55PM